

Intilop Corporation 4800 Great America Pkwy Ste-231 Santa Clara, CA 95054 Ph: 408-496-0333 Fax:408-496-0444

www.Intilop.com

# **Ultra-High Performance System Solution**

Fully integrated 10G bit PHY+MAC+UOE+PCIe+DMA+Host\_IF

# On Select High End FPGA boards

SB 10G UOE-NIC (Ultra-Low Latency SXUOE+PCIe-Board)

## **Top Level Product Specifications**

Intilop does not assume any liability arising out of the application or use of any product described or shown herein; nor does it convey any license under its patents, copyrights, or design work rights or any rights of others. Intilop reserves the right to make changes, at any time, in order to improve functionality, performance, supportability and reliability of this product. Intilop will not assume responsibility for the use of any code described herein other than the code entirely embodied in its own products or developed under a legally binding contract. Intilop provides design, code, or information shown or described herein "as is." By providing the design, code, or information as one possible implementation of a feature, application, or standard, Intilop makes no representation that such implementation is free from any claims of infringement. End users are responsible for obtaining any rights they may require for their implementation. Intilop expressly disclaims any warranty whatsoever with respect to the adequacy of any such implementation, including but not limited to any warranties or representations that the implementation is free from claims of infringement, as well as any implied warranties of merchantability or fitness for a particular purpose.

Intilop will not assume any liability for the accuracy or correctness of any engineering or software support or assistance provided to a user. Intilop products are not intended for use in life support appliances, devices, or systems. Use of Intilop's product in such applications without the written consent of the appropriate executive of Intilop is prohibited.

1

Intilop Corporation <a href="www.intilop.com">www.intilop.com</a> email: info@intilop.com 4800 Great America Pkwy. Ste-231 Santa Clara, CA. 95054. Ph: 408-496-0333, Fax: 408-496-0444.

## Most Reliable, Easiest and Fastest Time to Market cycle

System board with Fully Integrated Complex Mega-IP Cores, ported and network tested, running on Xilinx/Altera FPGAs. System provides ultra-high performance NIC functionality. Intilop employs best of the breed FPGA design, simulation and implementation tools and practices to accomplish this feat.

Board incorporates second Generation UOE with 'Ultra-Low Latency' and Ultra-High Performance with highest UDP bandwidth in Full Duplex. Network Tested and mature UDP protocol offload implementation.

#### **Board Key Features:**

- Fully Integrated and Network tested System Solution running on Select Altera/Xilinx FPGA boards, providing; SXUOE+MAC+PHY+PCIe+DMA+Host\_I/F SoC IP bundle.
- Fastest integration cycle and time to market; Just drop in your logic.
- Ultra-Low Latency through 10 G UOE = less than 100 ns
- Ultra-High Throughput: Receives and Sends sustained large UDP payloads, depending upon remote server/client's capability.
- Benchmark Latency and Performance results for the full system available upon request.

## **Time to Market with minimal Risk:**

SB 10G UOE-NIC is the only board that integrates a Full 10G UDP Offload Engine, Ethernet MAC, PHY-Layers, Host\_CPU\_I/F on Select Xilinx/Altera FPGA boards so customers can easily deploy their own differentiated design on an ultra-high performance FPGA board running their application. This allows them to save months of valuable engineering time and resources in porting complex set of IPs to a FPGA platform, instead they can simply concentrate on their own design for ultra-fast system implementation and time to market with minimum risk.

Intilop offers a wide range of Systems with Pre-integrated 10G and 1G TOE/UOE hardware cores for various end user applications. They include systems with Mutiple MAC+UOE, PCIe -Gen 2 or Gen 1 in  $\times 1/4/8$  configurations, QDRx interfaces, DDRx interfaces and more. The standard System board features PCIe/DMA software driver and API that allows easy integration with customer's applications running in Linux/host environment. This can also save them months of development time allowing them to concentrate on their own software application development.

SB 10G UOE-NIC is the only board that implements a full 10G bit PHY+MAC+UDP Full Offload Stack in Handcrafted, Ultra-Low latency and High Performance, flexible and scalable architecture which can also be easily customized for end product differentiation.

SB 10G UOE-NIC is flexible and customizable for layer-3, layer 4-7 network infrastructure and network security systems applications. It is recommended for use in, among others, high performance Cloud Servers, Web Servers, Application servers, NICs, SAN/NAS, Network Security Appliances and data center equipment design applications. System contains Pre integrated and tested key IP building blocks for easy customer logic integration and deployment.

#### **Ultimate Performance Boost for your Network Bandwidth & ROI:**

SB 10G UOE-NIC can process UDP/IP sessions as client/server in mixed session mode for Network equipment and in-line network security appliances, simultaneously, at 10-G-bit line rate. This relieves the host CPU from costly UDP/IP software related session setup/tear down, data copying and maintenance tasks thereby delivering 10x to 20x UDP/IP network performance improvement when compared with UDP/IP software.

The 10 G Bit UOE is based upon the proven and mature patent pending TOE architecture from Intilop corporation.

The same architecture is scalable to 40 G bit.

### **UOE System includes:**

- Generic UOE for Network infrastructure design applications:
- a) Very high performance DMA blocks also available to integrate with high performance PCIe Gen2 x 8 interface.
- b) PCIe/Driver for Linux.
- UOE with enhanced features (available upon request)
  - All of the options available in Standard UOE plus;
    - i. IP and Port number filter block
    - ii. Specific IP and Port Filtered traffic routed to optional selected MAC interface/s or PCIe interface or Memory interface directly at line rate without CPU involvement.
  - iii. MAC Filter block, traffic routed to any of the selected interfaces

#### **Benefits of Intilop UOE:**

Featuring APIs at different levels the General UOE allows the application developer to easily migrate from software, to UOE hardware, to custom hardware, to achieve higher performance.

#### Latency:

| Board Latency<br>Comparisons | Traditional NICs running UDP Software | Intilop H/W Acceleration           |  |
|------------------------------|---------------------------------------|------------------------------------|--|
| Wire to User_FIFO            | 10 – 20 us (in NICs with TOE)         | 600 – 800 ns (incl PHY+MAC+TOE)    |  |
| Wire to Host Memory          | 20 – 30 us                            | 1.5 – 6 us (Host+driver dependent) |  |

- 20 G throughput.
- Very low application to application latency
- Scalable solution; 40G

#### **APIs**

Network applications use the Socket API. Typically OS implements the Socket API with a UDP/IP software stack. However, the Intilop UOE implements a standard Hardware API that bypasses the Kernel, places the user\_payload data directly in user\_space allowing next higher level applications to fully take advantage of UOEs full hardware Offload benefits.

Optionally, to achieve higher performance, Intilop has implemented an equivalent Socket API named UOE Socket API through PCIe driver which enables plug and play acceleration through a simple intercept of legacy standard calls.

- Hardware API: Enables dedicated processing in the FPGA for application specific acceleration
  - Ideal for Very high performance specialized, differentiable ASICs or FPGAs for Financial Applications or Network infrastructure applications
  - Fully verified using comprehensive verification methodology for ASIC ports and Network system tested core.
  - Smallest logic foot print; less than 30,000 Xilinx slices, Altera ALMs or 250,000 ASIC gates + on-chip memory
  - Fully integrated 10 G bit high performance Ethernet MAC.

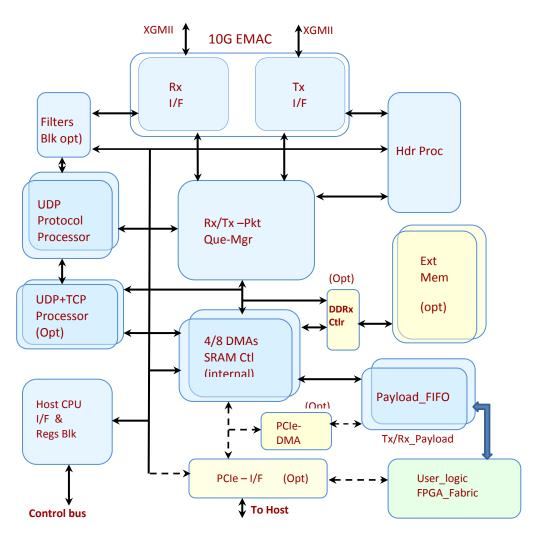
- Scalable MAC Rx FIFOs and Tx FIFOs make it ideal for optimizing system performance.
- Hardware implementation of UDP stacks' control plane and data plane.
  - UDP/IP unicast or Broadcast
- Hardware implementation of ARP protocol processing.
- Hardware implementation of ICMP/Ping Replies.

- Extended ARP table creation, deletion management (optional)
- Hardware implementation of ICMP or Ping processing/Replies.
- Filters for IP addresses and UDP Port numbers
- Non-UDP Bypass mode lets all Non UDP related traffic go directly to host interface via user fifo for UDP software to handle
- Can be deployed behind a gateway which will respond to Gateway-IP request as opposed to ARP request
- On-chip DDR or SSRAM memory controller which can address from 4K Bytes to 4 MB Bytes on chip or 256 MB off chip memories (optional)
- Simple User Side interface for easy hardware integration or a little more complicated for more power full and controlled 'Streaming' data transfers.
- Many trade-offs for some functions performed in hardware or software
- Configurable Packet buffers, Port table buffers On-chip or Off-chip memories, attached DDRx interface. Depending on system, performance, ASIC/FPGA size requirements-> User Customizable, (optional)
- Interfaces directly to XGMII, 10 G Bit serial interfaces
  - Architecture can be scaled up to 40-G bits

- Integrated PLB interface (Xilinx) or Altera PLB. AXI bus interface available
- Integrated AMBA 2.0 interface or MIPs CPU bus for Local Processor control. (opt)
- User programmable/prioritize-able interrupts
- Wire-speed 20-Gbps Ethernet performance in full duplex
- UDP + IP check sum generation and check performed in hardware in less than 3 clks (20 ns at 156 MHz) vs 1-2 us by typical software UDP-stack
- User programmable Session table parameters
- Dedicated set of hardware Timers for each UDP session (opt) or customizable for sharing one set of common timers for all stale sessions.
- Direct Data placement of payload data in Applications buffer at full wire speed without CPU-> reduces CPU's buffer copy time and utilization by 95%
  - Support VLAN mode (optional)
- Easily customizable for filtering various IP and UDP traffic Protocols, directed towards any port or IP (Ideal for Trading Appliances)
- Implements Full UDP Offload. No CPU involvement at any stage

- Future Proof- Flexible implementation of UDP Offload
- Fully integrated and FPGA ported PHY+MAC+UOE+PCIe+Host\_IF System (opt)
- Basic mini API available for easy integration with Linux/windows. Others OSs/CPUs also available

- Fully integrated SoC with PHY+MAC+UOE+PCIe/DMA and driver
- Future UDP Specs updates easily adaptable

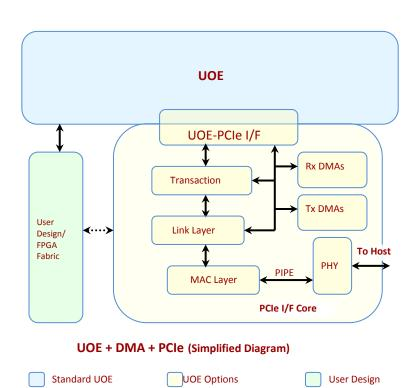


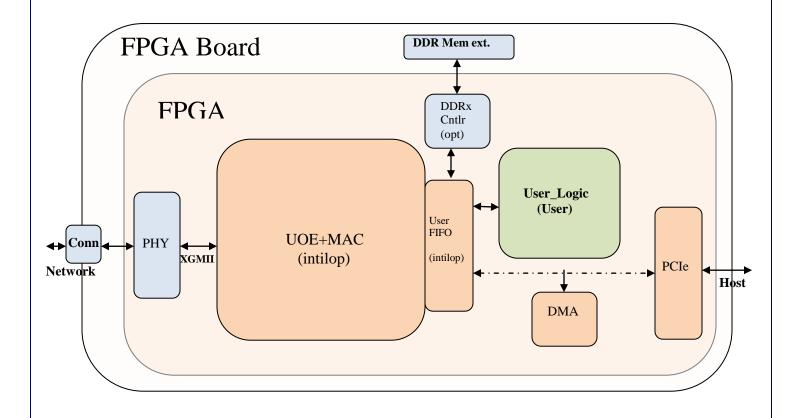
## 10G UDP Offload Engine + EMAC (Simplified Block Diagram)

| _ |              |             | _ |             |
|---|--------------|-------------|---|-------------|
|   | Standard UOE | UOE Options |   | User Design |

#### PCI Express IP core and UOE+PCIe FPGA NIC Key features:

- Compliant with the PCI Express® Base Specification, revision 2.0 and 1.1
- Supports Native and Legacy Endpoint: x1, x4, x8 lanes
  - o 1 Virtual Channel (VC) with standard UOE+DMA+PCIe NIC System
  - o Up to 32 PCIe Virtual Channels available as Option
- Direct UOE Register access via PCIe interface.
- Dedicated and independent high performance UDP Payload Data Path between UOE and PCIe
- UOE-PCIe driver API for easy Linux Host System Application integration
- Standard UOE+PCIe+DMA FPGA-NIC implements up to 4 DMAs.
- Includes Physical, Data Link, Transaction, and EZDMA Application layers
  - Optimized for high throughput and minimal latency
- PIPE interface to PHY
  - o 16-bit/125Mhz or 8-bit/250Mhz
- Maximum payload size up to 2KB
- Number of outstanding read requests: up to 16
- Up to 6 BARs plus expansion ROM
- DMA-based user's interface
  - o Up to 8 DMA channel option
  - Scatter-Gather support with host based descriptors
  - o Integrated DMA arbitration optimized for maximum throughput
  - o PCIe Standard Linux Driver with fully Integrated FPGA-NIC-System/development Kit
- Ultra-High Performance, Ultra-low latency PCIe driver with fully Integrated FPGA-NIC-System/development Kit, available as Option





# FPGA Development System with fully integrated and tested; PHY+MAC+UOE+PCIe+DMA+Host\_IF available as an option

## Board and FPGA Specifications available at:

**FPGA Vendors:** www.Altera.com

www.Xilinx.com

**Board Vendors:** <u>www.bittware.com</u>

www.hitechglobal.com

www.Nallatech.com

www.plda.com

www.terasic.com

**Intilop Corporation** www.intilop.com email: info@intilop.com 4800 Great America Pkwy. Ste-231 Santa Clara, CA. 95054. Ph: 408-496-0333, Fax: 408-496-0444.

#### **Deliverables:**

- FPGA board/Project files.
- IP NetList.
- System Networking test software.
- Test Bench, ,vcd files, configuration code/API for easy Linux port
- Verilog models for various components e.g. UDP/IP Client and Server models, transaction model (optional)
- External memory interface/model (optional).
- UDP Model (optional)
- Verification suite (optional)
- Test packet-traffic suite (optional)

## CONTACT: info@intilop.com for latest system Specifications

## **Full FPGA Solutions License Purchasing Options:**

- Fully Integrated/Ported IP cores and Network tested FPGA development System Platform with specified interface options
- IP Customization and Customer Hardware and or Application Software integration services.

Contact <u>sales@intilop.com</u> for details

